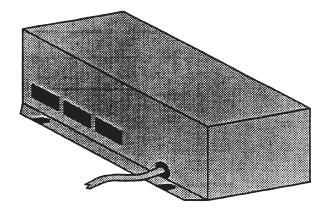


40d120 Power Supply Installation Instructions

The 40d Power Supply is designed to be used with 40d120 consoles. The Power Supply provides power and an ISDN telco path to the consoles. Each power supply supports a maximum of one 40d console and two 120d consoles.



Installation

NOTE – All lines must be connected to the appropriate jacks as indicated on the power supply. Refer to the 40d120 Installation Instructions (doc. #13-102633) for specific installation procedures.

Location

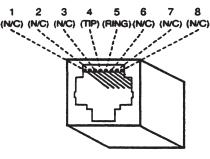
The power supply may be mounted near the console or in a back equipment room. Maximum cable length between the power supply and consoles is 500 feet.

Wall Mounting

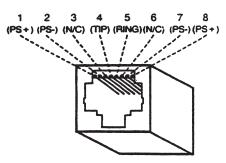
- 1. Fasten a plywood sheet to the wall.
- Mark and pre-drill the mounting holes for the power supply. Make sure that the power supply is mounted within 5 feet of a standard 117 VAC, 60 Hz grounded power outlet.
- 3. Mount the power supply using suitable fasteners (such as #10 x ¾" pan head tapping screws).

Wiring

All connecting cords and cables must be wiring. See the figure below for jack pinout.

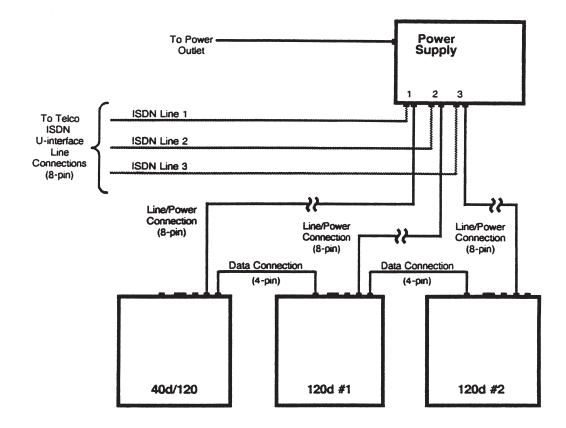


Jack Positions: Line 1, Line 2, and Line 3



Jack Positions: Console 1, Console 2, Console 3

Tone Commander 40d120 Power Supply Installation Instructions



Specifications

Power Requirements 110 VAC, 60 Hz, @ 1 A max.
Power Output
Physical Dimensions 3" H x 8.5" W x 5" D
Weight 5 lbs. 2 oz.
Operating Temperature 0°- 50° C (32° - 122° F)
Humidity
Standards Compliance UL/cUL 1459, component of 40d120 system

Service

Repair of the 40d120 Power Supply must be done by Tone Commander. Prior to equipment removal, call Tone Commander Customer Technical Support for assistance in determining the source of the problem. This critical action can often prevent needless removal of equipment and subsequent customer inconvenience.

Tone Commander Customer Technical Support Department 11609 49th Place West Mukilteo, WA 98275-4255 USA

Phone: (800) 524-0024 (425) 349-1000

Fax: (425) 349-1010

E-mail: tech@tonecommander.com

Web: www.tonecommander.com

Warranty

Tone Commander Product Warranty

For a period of one year from date of dealer purchase, but not to exceed 16 months from date of manufacture, Tone Commander Systems, Inc. (Tone Commander) warrants its products to be free from defects in material and workmanship under conditions of normal use and service. Tone Commander will, at its option, repair or replace any defective product which, in its option, has not been misused, damaged, or improperly installed.

Repair or replacement under this warranty will be performed at Tone Commander's factory. Authorization must be obtained from Tone Commander prior to returning a product for repair. Freight must be prepaid for all units returned to Tone Commander. Units repaired under warranty will be return shipped UPS Brown Label (or equivalent), freight prepaid by Tone Commander.

Products which are older than the warranty period, but less than 7 years old, or still manufactured by Tone Commander, may be repaired at the factory for a flat rate charge. Repaired out-of-warranty units are warranted for 90 days from the date of repair.

The repair or replacement of a product under this warranty represents the entire obligation of Tone Commander; Tone Commander will not be liable for any special or consequential damages resulting from or caused by any defect, failure, incapacity or malfunction of any of its products.

The foregoing express warranty is in lieu of all other warranties, express or implied, including but not limited to any implied warranty of merchantability, fitness, or adequacy for any purpose or use, quality, productiveness or capacity; Tone Commander, to the extent permitted by law, hereby disclaims all such other warranties. Tone Commander 40d120 Power Supply Installation Instructions